

ANALYST CONSENSUS: BURSA CONSTRUCTION INDEX

20 OCTOBER 2021

This analyst consensus compilation is based on August result session of the top 14° companies of Bursa Construction Index.

Company with the most coverage: GAMUDA and IJM, covered by 18 analysts.

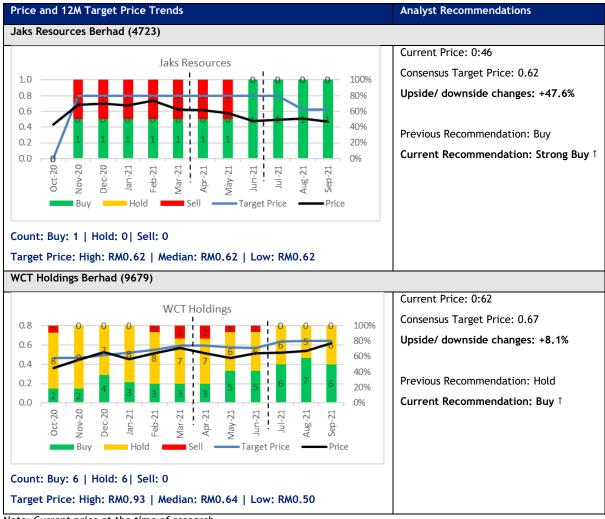
Top Buys with the highest buy call percentage*: GAMUDA (buy call from 12 analysts).

Company with the highest consensus rating*^: KERJAYA (5.0)

- ° representing at least 80% of weightage in Bursa Construction Index
- * covered by minimum five analysts.

Key changes to analyst recommendations: Upgraded companies include JAKS (from Buy to Strong Buy) and WCT (from Hold to Buy), while companies downgraded include AME (Strong Buy to Buy), ECONBHD (Buy to Hold) and GADANG (Hold to Sell).

Notable upgrades within the sector:



Note: Current price at the time of research

Source: Bloomberg

1

[^]Consensus Rating is the average of all the recommendations where each recommendation is ascribed a number from 1-5, with a 1 for Strong Sell, 2 for Sell, 3 for Hold, 4 for Buy and 5 for Strong Buy.



Notable downgrades within the sector:

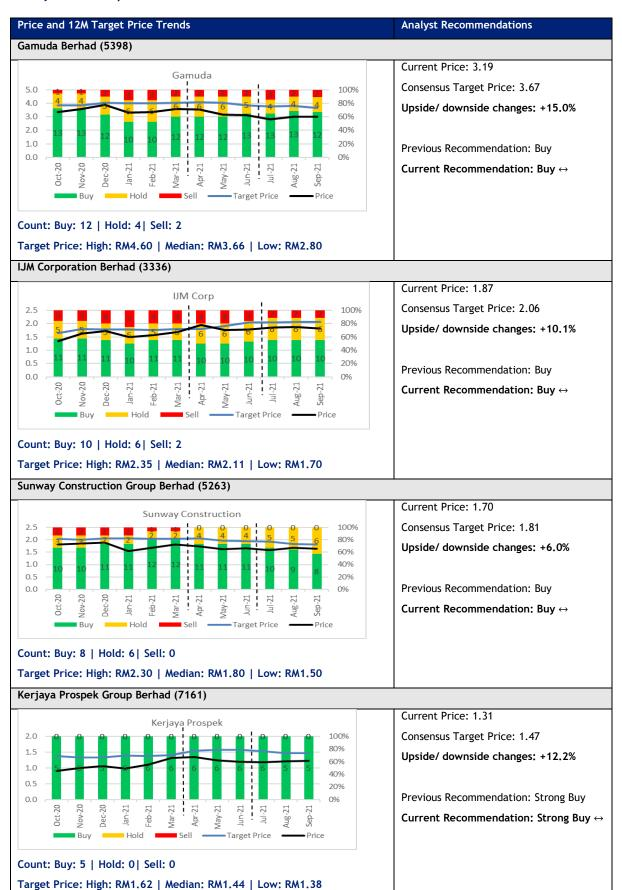
Price and 12M Target Price Trends **Analyst Recommendations** AME Elite Consortium Berhad (5293) Current Price: 1.92 AME Elite Consortium Consensus Target Price: 1.99 2.5 100% 2.0 80% Upside/ downside changes: +3.7% 1.5 60% 1.0 40% 0.5 20% Previous Recommendation: Strong Buy 0.0 0% Current Recommendation: Buy ↓ 4prġ Count: Buy: 2 | Hold: 2 | Sell: 0 Target Price: High: RM2.30 | Median: RM1.85 | Low: RM1.82 Econpile Holdings Berhad (5253) Current Price: 0:40 **Econpile Holdings** Consensus Target Price: 0.38 100% 80% Upside/ downside changes: -5.0% 0.4 60% 40% 0.2 20% Previous Recommendation: Buy 0.0 0% Current Recommendation: Hold↓ Jul-21 May-Sep-Target Price Count: Buy: 1 | Hold: 2 | Sell: 1 Target Price: High: RM0.50 | Median: RM0.42 | Low: RM0.21 Gadang Holdings Berhad (9261) Current Price: 0:39 Gadang Consensus Target Price: 0.37 100% 0.5 0.4 80% Upside/ downside changes: -5.1% 0.3 60% 0.2 40% 0.1 20% Previous Recommendation: Hold 0.0 096 May-21 Current Recommendation: Sell ↓ Şe b Count: Buy: 0 | Hold: 2 | Sell: 1 Target Price: High: RM0.49 | Median: RM0.39 | Low: RM0.31

Note: Current price at the time of research

Source: Bloomberg



List of other companies within the sector:





Price and 12M Target Price Trends

Analyst Recommendations

Hock Seng Lee Berhad (6238)



Current Price: 1.03

Consensus Target Price: 1.01

Upside/ downside changes: -1.9%

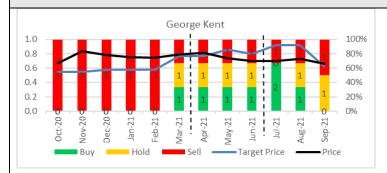
Previous Recommendation: Buy

Current Recommendation: Buy ↔

Count: Buy: 3 | Hold: 4 | Sell: 0

Target Price: High: RM1.11 | Median: RM0.97 | Low: RM0.92

George Kent (M) Berhad (3204)



Current Price: 0.69

Consensus Target Price: 0.62

Upside/ downside changes: -10.1%

Previous Recommendation: Hold

Current Recommendation: Hold ↔

Count: Buy: 0 | Hold: 1 | Sell: 1

Target Price: High: RM0.62 | Median: RM0.62 | Low: RM0.62

Gabungan AQRS Berhad (5226)



Current Price: 0.54

Consensus Target Price: 0.75

Upside/ downside changes: +38.9%

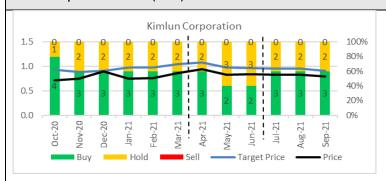
Previous Recommendation: Strong Buy

Current Recommendation: Strong Buy ↔

Count: Buy: 5 | Hold: 1 | Sell: 0

Target Price: High: RM0.86 | Median: RM0.74 | Low: RM0.64

Kimlun Corporation Berhad (5171)



Current Price: 0.83

Consensus Target Price: 0.92

Upside/ downside changes: +10.8%

Previous Recommendation: Buy

Current Recommendation: Buy ↔

Count: Buy: 3 | Hold: 2 | Sell: 0

Target Price: High: RM1.15 | Median: RM0.85 | Low: RM0.75



Price and 12M Target Price Trends **Analyst Recommendations** Mitrajaya Holdings Berhad (9571) Current Price: 0.27 Mitrajaya Consensus Target Price: 0.35 100% 0.5 Upside/ downside changes: +29.6% 0.4 80% 0.3 60% 0.2 40% Previous Recommendation: Sell 0.1 20% Current Recommendation: Sell ↔ 0.0 0% 21 -21 May-21 Jun-21 -21 -21 21 Feb-707 ÖCt Jan Sep Αp \exists Buy Hold Sell Target Price Count: Buy: 0 | Hold: 1 | Sell: 1 Target Price: High: RM0.35 | Median: RM0.35 | Low: RM0.35

Note: Current price at the time of research

Source: Bloomberg

DISCLAIMER: This report is provided for general information purposes only. Although care has been taken to ensure the accuracy of the information within this report, Bursa Malaysia Berhad and its subsidiaries ("Bursa Malaysia Group") do not warrant or represent, expressly or impliedly as to the completeness, accuracy or currency of the information in this report. Bursa Malaysia Group does not endorse and shall not be liable for any information in this report that have been obtained via third party sources (if any).

The information contained in this report is neither an offer or solicitation to enter into any transaction nor is it a recommendation or endorsement of any product(s) mentioned in this report. The information also does not constitute legal, financial, trading or investment advice. You are advised to seek independent advice and/or consult relevant laws, regulations and rules prior to trading/investing. Bursa Malaysia Group does not accept any liability howsoever arising, including any liability arising from any trading/investment decisions made on the basis of this information.

This report or any part of this report shall not be used or reproduced in any form without Bursa Malaysia Berhad's prior written permission.